1200 Series PowerReel®

The **1200 Series PowerReel**[®] is the best-built small spring driven cord reel on the market today. These are industrial grade, precision machines that will provide years of service with little or no maintenance.







1200 Series Reels are ideal for:

- Assembly and fabrication work areas
- Automotive and truck work bays
- Schools, theaters, and recreation centers

Standard Features

- All-steel construction with fiberglass/nylon drum
- Durable yellow powder coated finish
- **Standard versions:** Ball stop only, receptacle box, incandescent hand lamp, or fluorescent hand lamp

Each 1200 Reel includes:

- Cable: Refer to Table A page 9 for the types of cable supplied.
- Adjustable cable guide arm: Can be placed at 12 possible positions to direct the cable where you need it. Includes smooth-running 4 roller guide for minimum cable stress.
- **Ratchet:** Locks the spool to keep cable at the desired extension. Can be disengaged with a pull on the cable or completely locked out for "constant tension" (stretch) applications see page 4.
- Adjustable ball stop: Limits cable retraction and prevents damage to cord end accessories.
- Precision slip ring assembly: Provides flawless contact and long life.
- 6 foot feeder cord: Transfers incoming power to the reel. Three conductor reel feeder cords have a three-prong molded plug.
- **Safety chain hole:** Attachment point for a safety chain when the reels are mounted overhead.
- UL and CSA Listed: See pages 8-9 for details.

Choosing a 1200 Series Reel

- The reels in the charts on pages 8 and 9 are sized for <u>Lift/Drag</u> applications, see page 4 for application descriptions.
- This reel can be used for other applications see Specification Data Sheet on page 4.
- Cable length listed is <u>actual length</u>. Be sure to order enough cable. For recommendations, see "Cable Length Needed" page 5.
- If the cable needs to payout at an angle, order a **Swing-Mount Bracket** (#35787) separately:



If the reel base needs to rotate, order a **Pivot Base**, see pages 13 and 24.

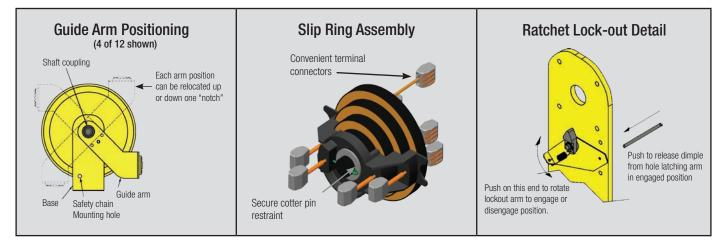
- Truck crane control cables
- Conveyors and utility trucks

• Other mobile power applications

1200 Series PowerReel® Features

The 1200 Series PowerReel[®] is built with a minimum of components for maximum reliability. Unlike "consumer-grade" cord reels, this reel has all the features you require for tough industrial applications. For more information, refer to the 1200 Series PowerReel Manual on www.conductix.us.

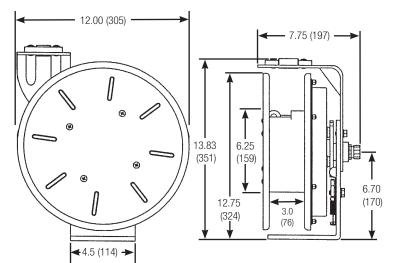
Feature Details



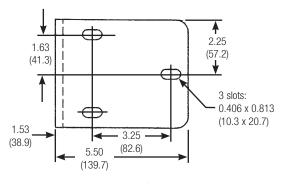
Exploded View



Dimensions - Inches (mm)



Mounting Pattern



1200 Series PowerReel®

With Ball Stop Only





With Receptacle Box



This reel can be used to power moving machinery or used by hand use a customerinstalled cable-end accessory. If the accessory weighs over two pounds (0.9 kg), please contact the factory. Reels come with ball stop and various cable types; see Table A on page 9. Three-conductor 110 volt reels come with six foot feeder cord and NEMA 2 molded plug. Four conductor reels are rated NEMA 4 (IP56) for indoor or outdoor use.

UL and CSA Listed (Note: Reels with customer installed components are NOT listed.)

AWG	# of Cond	Max. Capacity Amps	Cable Length ft (m)	Part No. (110 or 300 Volt Reels)	Reel Max. Volts*	Part No. (600 Volt Reels)	Wt Ib (kg)
16	3	10	25 (7.62)	121160302511	110	122160302511	20 (9.07)
16	3	10	35 (10.67)	121160303511	110	122160303511	21 (9.53)
16	3	10	50 (15.24)	121160305011	110	122160305011	23 (10.43)
14	3	15	30 (9.14)	121140303011	110	122140303011	24 (10.89)
14	3	15	40 (12.19)	121140304011	110	122140304011	27 (12.25)
14	3	15	50 (15.24)	121140305011	110	n/a	29 (13.16)
12	3	20	25 (7.62)	121120302511	110	122120303011	24 (10.89)
12	3	20	50 (15.24)	121120305011	110	n/a	28 (12.70)
16	4	8	35 (10.67)	121160403511	300	122160403511	22 (10.00
16	4	8	50 (15.24)	121160405011	300	122160405011	27 (12.25)
14	4	12	35 (10.67)	121140403511	300	n/a	25 (11.34)
12	4	16	25 (7.62)	121120402511	300	122120402511	24 (10.89)
12	4	16	35 (10.67)	121120403511	300	n/a	26 (11.79)

* 110 V reels: Maximum voltage is restricted by the molded plug on the feeder cord.

This version of the 1200 Series PowerReel comes with a factory installed receptacle box as noted below. Boxes are yellow, heavy-duty molded TPE (thermoplastic elastomer) - oil resistant and impervious to most chemicals. Includes internal cord grip. Reels include six-foot feeder cable with molded plug - rated NEMA 2 for indoor use. GFCI (Ground Fault Circuit Interrupter) models include the GFCI as part of the plug on the feeder cord.

UL and CSA Listed



RB: Dual 15 amp, 125 volt duplex (four outlets total) - used on 16/3 and 14/3 cables

RB-5-20R: Dual 20 amp, 125 volt duplex (four outlets total) - used on 12/3 cable



GFCI Option: The GFCI is part of the plug on the end of the feeder cord. These reels have part numbers ending in "17".

AWG	# of Cond	Max. Capacity Amps	Cable Length ft (m)	Part. No. (W/ Std. Feeder Cable)	Part No. (W/ GFCI on Feeder Cable)	Wt Ib (kg)
16	3	10	25 (7.62)	121160302512	n/a	22 (10.0)
16	3	10	35 (10.67)	121160303512	n/a	23 (10.4)
16	3	10	50 (15.24)	121160305012	n/a	24 (10.9)
14	3	15	30 (9.14)	121140303012	121140303017	25 (11.3)
14	3	15	40 (12.19)	121140304012	121140304017	29 (13.2)
14	3	15	50 (15.24)	121140305012	121140305017	30 (13.6)
12	3	20	25 (7.62)	121120302516	121120302517	26 (11.8)
12	3	20	50 (15.24)	121120305016	121120305017	29 (13.2)

Visit www.conductix.us for the most current information.

1200 Series PowerReel®

With Incandescent Hand Lamp



With Fluorescent Hand Lamp



This 1200 Series PowerReel comes with # HSR factory-installed incandescent hand lamp when extra lighting is required for safety and convenience. The lamp has:

- High-impact yellow handle
- Recessed on/off switch
- 15 amp / 125 volt auxiliary outlet on the side.
- All-steel, grounded reflector cage and swivel hook

The lamp requires a 100 watt rough-service bulb - bulb not included.

UL Listed - for indoor use

AWG	# of Cond	Cable Length ft (m)	Part No.	Max Capacity Amps	Wt Ib (kg)
16	3	25 (7.62)	121160302513	10	24 (10.89)
16	3	35 (10.67)	121160303513	10	25 (11.34)
16	3	50 (15.24)	121160305013	10	26 (11.79)
14	3	30 (9.14)	121140303013	15	25 (11.34)
14	3	40 (12.19)	121140304013	15	29 (13.16)
14	3	50 (15.24)	121140305013	15	30 (13.61)

This 1200 Series PowerReel comes with # FHL factory-installed fluorescent hand lamp when extra lighting is required for safety or convenience. The lamp has:

- Yellow rubber handle
- Recessed on/off "bump switch" on the end
- Plastic non-glare shield with cool operating 13 watt bulb included
- Feeder cord mounted ballast
- Double hanging hook

UL Listed, for indoor use

AWG	# of Cond	Cable Length ft (m)	Part No.	Max Capacity Amps	Wt Ib (kg)
16	3	25 (7.62)	121160302514	10	24 (10.89)
16	3	35 (10.67)	121160303514	10	25 (11.34)
16	3	50 (15.24)	121160305014	10	26 (11.79)
14	3	30 (9.14)	121140303014	15	25 (11.34)
14	3	40 (12.19)	121140304014	15	28 (12.70)
14	3	50 (15.24)	121140305014	15	30 (13.61)

Table A - Cable Types Used on 1200 Series Reels					
	110 or 300 Volt ree	600 Volt Reels			
AWG / # of Conductors	Cable on Spool	Feeder Cable	Cable on Spool		
16/3 Cables	SOOW-A	SJTOOW-A, SJOOW or SJEOOW	SOOW-A		
16/4 Cables	SOOW-A	SOOW-A	SOOW-A		
14/3 Cables	SJEOOW-A	SJTOOW-A, SJOOW or SJEOOW	SOOW-A		
14/4 Cables	SJEOOW-A	SJEOOW-A	SOOW-A		
12/3 Cables	SJOOW-A	SJTOOW-A	SOOW-A		
12/4 Cables	SJOOW-A	SJOOW-A	SOOW-A		